Anne J. MacArthur PS

(Elsie MacGill SS (ENG), Craig Kielburger SS (FI))



School Stats

OTG Capacity: 793
OTG Max Capacity: 1,207
Max # of Portables: 18
Utilization (2023/24): 117%
No. of Classrooms: 32*
2023/24 Classrooms: 40**
*Excludes SPED and portables, **Includes portables

Programs







Why is my school involved?

The inclusion of this school in the boundary study presents opportunities to redirect students who reside within walking distance to Tiger Jeet Singh PS, to examine new development areas, and to review French Immersion program delivery at schools south of Louis St. Laurent Ave.

Current Accommodation Scenario:

A K-8 school located north of Louis St. Laurent Ave. Enrolments are projected to remain stable near 900 students. The community east of Regional Road 25 has expressed an interest in attending Tiger Jeet Singh PS. French Immersion catchment includes Boyne PS. Approximately 900 new residential units are within the catchment area.

2023-2024 Enrolment Projections 1400 1200 931 910 927 920 939 944 936 924 904 906 903 400 200 2023 2024 2025 2026 2027 2028 2029 2030 2031 2032 2033 Enrolment OTG Cap. Max cap.

Current English and FI Attendance Areas (2024/2025)





10

5





School Profiles - Anne J MacArthur PS

Quick Notes:

- Dual track school with special education program.
- French Immersion catchment includes Boyne PS and Anne J MacArthur PS.
- Requires 5 to 7 portables.
- Stable enrolments.
- Impacted by development.

Included in the boundary review*:

- To examine options that will redirect students that reside east of Regional Road 25 within walking distance to Tiger Jeet Singh PS. (ENG/FI).
- FI enrolments and viability will be reviewed south of Louis St. Laurent Ave that may expand the French Immersion program.
- A potential to add areas to the english boundaries, and balance enrolment.



Students can be added to and / or removed from the school in the English and French Immersion programs.*

BOYNE PS (Elsie MacGill SS)



School Stats

OTG Capacity: 776
OTG Max Capacity: 1190
Max # of Portables: 18
Utilization (2023/24): 146%
No. of Classrooms: 31*
2023/24 Classrooms: 50**
*Excludes SPED and portables, **Includes portables

Programs

ENG K - 8





Enrolment

Why is my school involved?

Boyne PS has accepted new students in grades K-6 from the Viola Desmond PS catchment. The school has reached maximum capacity and will continue to face pressure from high enrolments. The boundary review will attempt to balance enrolments in the English catchment and remove the holding designation at Boyne PS. Boyne is subject to several development applications, the review will look to ensure students from new development can be held at their future home schools.

Current Accommodation Scenario:

A K-8 school located south of Louis St. Laurent Ave. The Boyne PS is experiencing enrollment pressures due to Viola Desmond PS exceeding its maximum capacity. Projections will decline with the removal of the holding students and then climb with new developments. Approximately 1270 new residential units are within the catchment area.

2023-2024 Enrolment Projections



Current English Attendance Areas (2024/2025)



School Profiles - Boyne PS

Quick Notes:

- Single Track English school with special education program.
- French Immersion students are directed to Anne J MacArthur PS.
- Requires 6 to 9 portables.
- Stable enrolments.
- Impacted by development.
- A temporary redirection is in place that direct student to Boyne PS from Viola Desmond PS.

Included in the boundary review*:

- To remove the temporary redirection from Viola Desmond PS.
- Balance enrolments among south Milton schools.
- A potential to add and remove areas to the boundaries in order to balance overall enrolment.



Students can be added to and / or removed from the school.

Hawthorne Village PS

(Craig Kielburger SS)



School Stats

OTG Capacity: 953
OTG Max Capacity: 1129
Max # of Portables: 12
Utilization (2023/24): 68%
No. of Classrooms: 40*
2023/24 Classrooms: 37**
*Excludes SPED and portables, **Includes portables

Programs





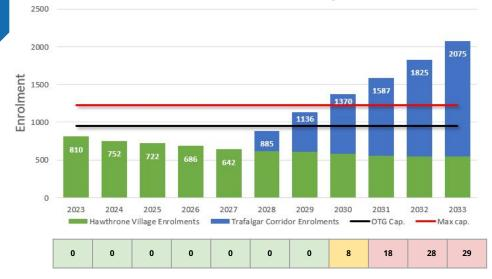
Why is my school involved?

The inclusion of this school in the boundary study presents opportunities to review current English boundaries with potential boundary changes to increase enrolment. The catchment area north of Louis St. Laurent Ave and the surrounding rural areas are not expected to change.

Current Accommodation Scenario:

A Grade K-8 school located north of Louis St. Laurent Ave. The school is projected to remain under-utilized until growth associated with the Trafalgar Corridor Enrolments arrives. Hawthorne Village PS will remain a holding school until schools are built in that secondary plan. Approximately 150 new residential units are within the catchment area. Trafalgar Corridor enrolments are included in projections.

2023-2024 Enrolment Projections



Current English Immersion Attendance Area (2024/2025)



School Profiles - Hawthorne Village PS

Quick Notes:

- Single Track English school.
- French Immersion students are directed to Irma Coulson PS.
- Portables not required
- Declining enrolments
- Holding school for the Trafalgar Secondary Plan (5 elementary schools)

Included in the boundary review*:

 Potential to add areas to the boundary to balance enrolment.



Students can be added to the school.

Irma Coulson PS (Craig Kielburger SS)



School Stats

OTG Capacity: 793
OTG Max Capacity: 1207
Max # of Portables: 18
Utilization (2023/24): 117%
No. of Classrooms: 31*
2023/24 Classrooms: 38**
*Excludes SPED and portables
*Includes portables

Programs

ENG	FI
K - 8	2 - 8

Why is my school involved?

Due to a lack of students, Cedar Ridge PS couldn't form a viable grade 2 class in French Immersion. As a result, Irma Coulson PS has accepted the new FI students from this area. The boundary review will examine FI program delivery south of Milton which may expand the FI boundaries. The catchment area north of Louis St. Laurent Ave and the surrounding rural areas are not expected to change.

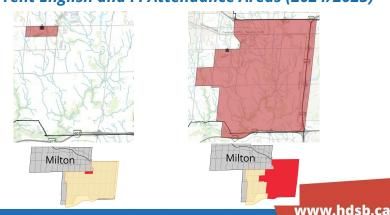
Current Accommodation Scenario:

A grade K-8 school located north of Louis St. Laurent Ave. This school is projected to remain above 100% utilization until 2031. Growth associated with this school post-2031 is a result of being a holding school for the Trafalgar Corridor Secondary Plan. All new development impacts only the FI program. Trafalgar Corridor FI enrolments are included in projections.

2023-2024 Enrolment Projections



Current English and FI Attendance Areas (2024/2025)



School Profiles - Irma Coulson PS

Quick Notes:

- Dual track school.
- French Immersion catchment includes Hawthorne Village PS, Cedar Ridge PS and Irma Coulson PS.
 - Cedar Ridge PS is planned to start grade
 2 Fl September 2025, provide
 enrolments meet a minimum threshold.
- Requires 1 to 4 portables.
- Declining enrolments.
- Holding school for the Trafalgar Secondary Plan (5 elementary schools) (FI program)

Included in the boundary review*:

 FI enrolments and viability will be reviewed south of Louis St. Laurent Ave that may increase the French Immersion enrolment and program boundary.



Students can be added to the school in the English program.

P.L. Robertson PS

(Elsie MacGill SS (ENG), Craig Kielburger SS (FI))



School Stats

OTG Capacity: 818
OTG Max Capacity: 1094
Max # of Portables: 12
Utilization (2023/24): 131%
No. of Classrooms: 34*
2023/24 Classrooms: 45**
*Excludes SPED and portables, **Includes portables



Programs

ENG	FI	ARC
K - 8	2 - 8	

Why is my school involved?

The inclusion of this school in the boundary review study presents opportunities to review current boundaries with the potential that will increase enrolment. Potential boundary changes will alleviate pressures from schools south of Louis St. Laurent Ave., and review current Fl program delivery south of Louis St. Laurent Ave. The catchment area north of Louis St. Laurent Ave is not expected to change.

Current Accommodation Scenario:

A K-8 dual track school located north of Louis St. Laurent Ave. This school is projected to decrease enrolments but remain above 100% for the next ten years. There are 90 proposed residential units from one active development application.

2023-2024 Enrolment Projections



Current English and FI Attendance Area (2024/2025)



School Profiles - P.L. Robertson PS

Quick Notes:

- Dual track school.
- No outside feeder schools for French Immersions
- Requires 2 to 9 portables.
- Declining enrolments.

Included in the boundary review*:

- FI enrolments and viability will be reviewed south of Louis St. Laurent Ave that may increase the French Immersion enrolment and program boundary.
- Potential to add Milton Education Village future students.
- A potential to add areas to the english boundary.



Students can be added to the school in the English and / or French Immersion program.

Rattlesnake Point PS

(Elsie MacGill SS)



School Stats

OTG Capacity: 884
OTG Max Capacity: 1022
Max # of Portables: 6
Utilization (2023/24): 94%
No. of Classrooms: 37*
2023/24 Classrooms: 39**
*Excludes SPED and portables, **Includes portables **Programs**

ENG K-8 CPE

Why is my school involved?

The south Milton Boundary review looks to balance enrolments and review FI program delivery. Boundaries will be reviewed at Rattlesnake Point PS to ensure efficient use of the facility. Potential boundary changes will remove or add development to the catchment area may occur.

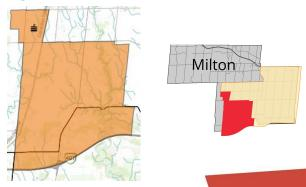
Current Accommodation Scenario:

A K-8 school located south of Louis St. Laurent Ave. Registrations into the school have been slower than in other South Milton communities. However, there are still substantial areas of development that impact the school. Rattlesnake Point is a holding school for Milton Education Village. There are 1950 proposed residential units from 7 active development applications. Milton Education Village enrolments are included in projections.

2023-2024 Enrolment Projections



Current English Attendance Areas (2024/2025)



School Profiles - Rattlesnake Point PS

Quick Notes:

- Single Track English school with special education program.
- French Immersion students are directed to Viola Desmond PS.
- Portable required past 2029.
- Growing enrolments.
- Impacted by development.
- Holding School for Milton Education Village.

Included in the boundary review*:

- Balance enrolments among south Milton schools.
- FI enrolments and viability will be reviewed south of Louis St. Laurent Ave that may redirect students in the French Immersion program from this area.



Students can be added and / or removed to the school.

Tiger Jeet Singh PS (Craig Kielburger SS)



School Stats

OTG Capacity: 896
OTG Max Capacity: 1172
Max # of Portables: 12
Utilization (2023/24): 99%
No. of Classrooms: 37*
2023/24 Classrooms: 41**
*Excludes SPED and portables, **Includes portables

Programs







Why is my school involved?

Students within walking distance of Tiger Jeet Singh PS are transported to Anne J MacArthur PS. This review looks to integrate this community and potentially other developments into the Tiger Jeet Singh PS catchment. There is a potential for the catchment to expand. FI delivery south of Louis St. Laurent Ave will be reviewed which may impact the FI catchment.

Current Accommodation Scenario:

A K-8 school located north of Louis St. Laurent Ave. Enrolments are declining and expected to decline. There are under 10 proposed residential units contained in one active development application.

2023-2024 Enrolment Projections



Current English and FI Attendance Area (2024/2025)





School Profiles - Tiger Jeet Singh PS

Quick Notes:

- Dual track school with special education program.
- No outside feeder schools for French Immersions
- Portables are not required.
- Declining enrolments.

Included in the boundary review*:

- To examine options that will add students that reside east of Regional Road 25 within walking distance to Tiger Jeet Singh PS. (ENG/FI)
- FI enrolments and viability will be reviewed south of Louis St. Laurent Ave that may increase the French Immersion enrolment and program boundary.



Students can be added to the school in the English and French Immersion programs.

^{*}Additional reasons or action may occur in future boundary review discussions.

Viola Desmond PS

(Elsie MacGill SS (ENG), Craig Kielburger SS (FI))



School Stats

OTG Capacity: 721 1135 **OTG Max Capacity:** Max # of Portables: 18 Utilization (2023/24): 151% No. of Classrooms: 29* 2023/24 Classrooms: 50** *Excludes SPED and portables, **Includes portables

CPE

Programs



Why is my school involved?

New students to the Viola Desmond PS are currently being redirected to Boyne PS causing enrolment pressures at that school. The South Milton Boundary review looks to balance enrolments and review FI program delivery and ultimately removing the temporary redirection. Boundaries will be reviewed at Viola Desmond to provide enrolment relief and the FI delivery. Changes to the boundary and/or program changes may occur.

Current Accommodation Scenario:

A K-8 ENG, FI school located south of Louis St. Laurent Ave. This school has surpassed Max Capacity and new students are directed to Boyne PS for grades SK-8 Eng program. There are approximately 2600 proposed residential units contained in five active development applications. Milton Education Village enrolments are included in the FI projections.

2023-2024 Enrolment Projections



Current English and FI Attendance Areas (2024/2025)



School Profiles - Viola Desmond PS

Quick Notes:

- Dual track school with special education program.
- French Immersion catchment includes Viola Desmond PS and Rattlesnake Point PS.
- School is closed to new enrolments in grades SK to 8.
 - New students are redirected to Boyne PS
- Holding School for Milton Education Village. (Fl program)

Included in the boundary review*:

- Balance enrolments among south Milton schools.
- FI enrolments and viability will be reviewed south of Louis St. Laurent Ave that may increase the French Immersion enrolment and program boundary.
- To remove the temporary redirection from Viola Desmond PS.



Students can be added and / or removed to the school in the English and French Immersion programs.

Cedar Ridge PS (Milton SW #12)

(Elsie MacGill SS (ENG), Craig Kielburger SS (ENG/FI))



School Stats

OTG Capacity: 770
OTG Max Capacity: 1184
Max # of Portables: 18
Utilization (2023/24): No. of Classrooms: 31*
2023/24 Classrooms: *Excludes SPED and portables, **Includes portables

Programs





Why is my school involved?

Cedar Ridge PS is holding students that live in the vicinity of Milton SE #13 ps. The purpose of the review is to establish Milton SE #13 ps boundaries. Enrolments into grade 2 FI have not been met the numbers required to form a class. The boundary review will look at the FI program delivery in South Milton. Changes to the boundary and/or program changes may occur.

Current Accommodation Scenario:

A Grade K-8 school located south of Louis St. Laurent Ave, scheduled to open September 2024. This school is a holding school for students within the Milton #13 ps catchment. The school is programmed to have ENG and FI, with one grade added per year, if the grade 2 class meets a minimum threshold of students. FI students are being directed to Irma Coulson PS. There are approximately 4700 proposed residential units contained in 14 active development applications. Britannia Corridor and Milton SE #13 ps enrolments are included in the projections. More development applications are expected.

2023-2024 Enrolment Projections



Current English and FI Attendance Areas (2024/2025)



School Profiles - Cedar Ridge PS (Milton SW #12 ps)

Quick Notes:

- Dual track school .
- Enrolments have failed to meet minimum threshold for grade 2 FI.
 - FI students directed to Irma Coulson PS
- Milton SE #13 ps within the catchment area
- Holding School for Britannia Corridor. (ENG/Fl program)

Included in the boundary review*:

- Balance enrolments among south Milton schools.
- FI enrolments and viability will be reviewed south of Louis St. Laurent Ave that may expand the French Immersion program.
- To establish Milton SE #13 ps boundaries



Students can be added and / or removed to the school in the English and French Immersion programs.

Milton SE #13 PS (Craig Kielburger SS)



School Stats

OTG Capacity: 926
OTG Max Capacity: 1340
Max # of Portables: 18
Utilization (2023/24): No. of Classrooms: 26*
2023/24 Classrooms: *Excludes SPED and portables, **Includes portables

Programs

TBD

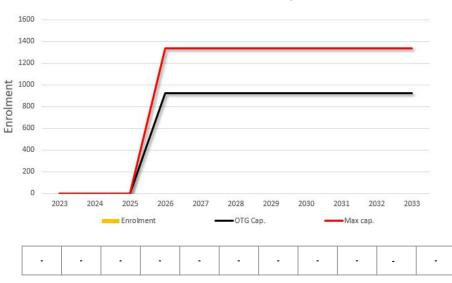
Why is my school involved?

The opening of this school will alleviate future accommodation pressures at Cedar Ridge PS. The review will establish the catchment area and programs for this school. Milton SE #13 ps anticipated to be a holding schools for Britannia Corridor.

Current Accommodation Scenario:

A proposed elementary school located south of Louis St. Laurent Ave and east of Fourth Line. The school is required due to growth from new development in the Boyne Secondary plan. Student registrations within close proximity to this site have already begun and are being bussed to to Rattlesnake Point PS and Cedar Ridge PS ps when Milton SE#13 ps opens in 2024. Milton SE #13 ps is planned to open September 2026. Developments are included in the Cedar Ridge PS' projections.

2023-2024 Enrolment Projections



Location of Proposed School Site



School Profiles - Milton SE #13 ps

Quick Notes:

- Planned opening dates September 2026.
- Determine school programming

Included in the boundary review*:

• To establish Milton SE #13 ps boundaries



Students will be added the school.